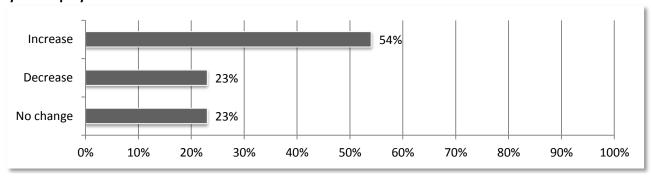


2015 Construction Outlook Survey Results Utah Results

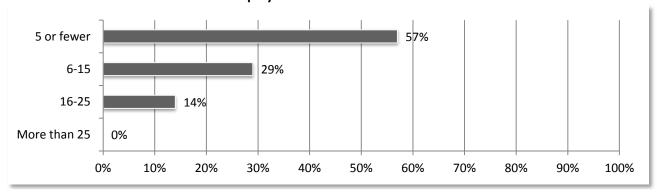
1. Compared to 2014, do you expect the available dollar volume of projects you compete for in 2015 to be:

Market	Higher	Lower	Same	Net
Highway	43%	29%	29%	14%
Other Transportation	29%	0%	71%	29%
Water/Sewer	38%	13%	50%	25%
Power	17%	17%	67%	0%
Manufacturing	17%	33%	50%	-17%
Hospital	0%	17%	83%	-17%
Higher Education	25%	25%	50%	0%
Retail/Warehouse/Lodging	25%	13%	63%	13%
Direct Federal Construction	2%	22%	56%	0%
Public Building	11%	22%	67%	-11%
Private Office	43%	14%	43%	29%
K-12 School	50%	0%	50%	50%
Marine Construction	0%	50%	50%	-50%
Energy	50%	25%	25%	25%

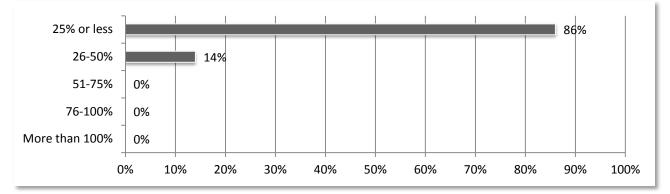
2. Did your employee count increase or decrease between December 2013 and December 2014?



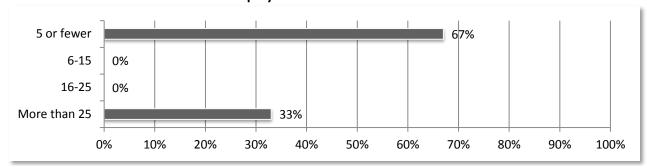
3. Estimate the increase in the number of employees in 2014.



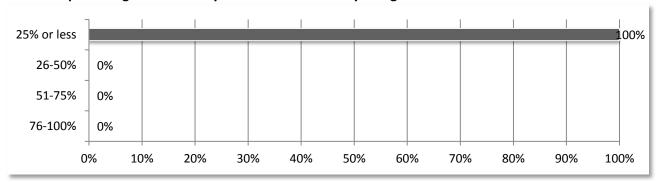
4. Estimate the percentage increase in your workforce from a year ago.



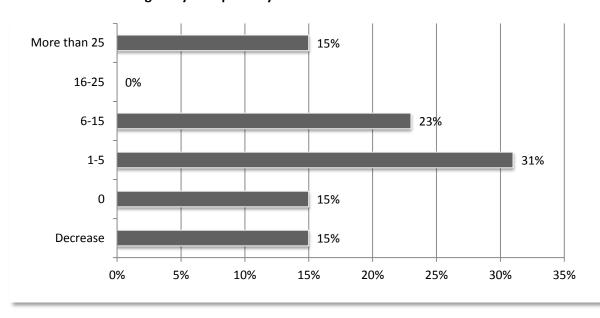
5. Estimate the decrease in the number of employees in 2014.

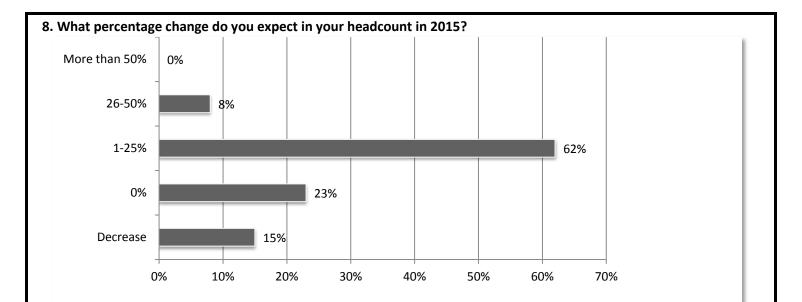


6. Estimate the percentage decrease in your workforce from a year ago.

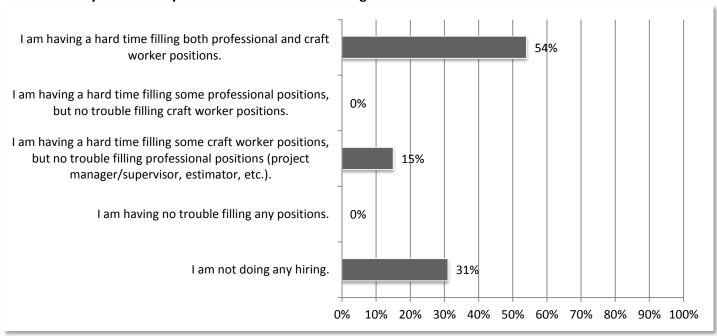


7. What numerical change do you expect in your headcount in 2015?

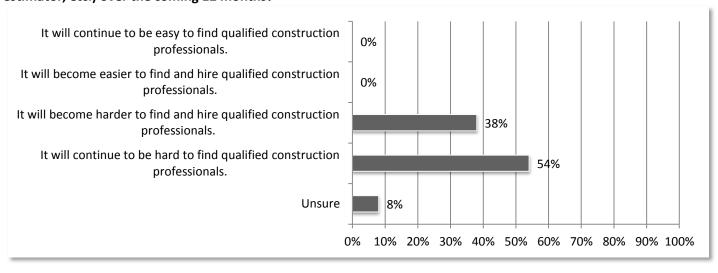




9. How would you describe your current workforce challenges?

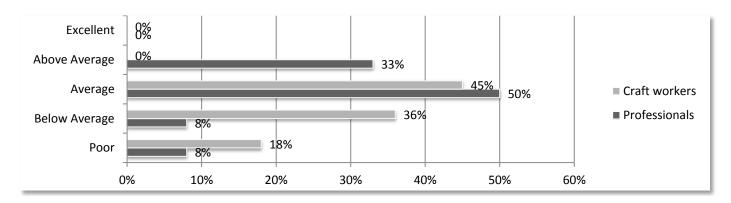


10. Do you expect any changes in the availability of construction professionals (project manager/supervisor, estimator, etc.) over the coming 12 months?

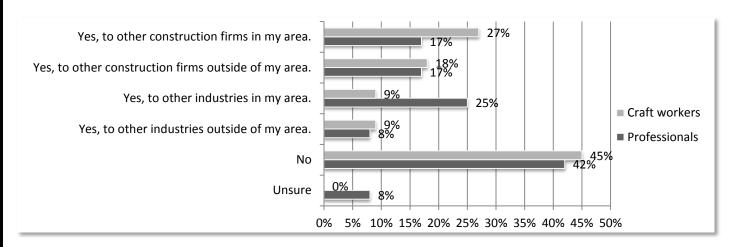


11. Do you expect any changes in the availability of skilled craft workers over the coming 12 months? It will continue to be easy to find skilled craft workers. It will become easier to find and hire skilled craft workers. It will continue to be harder to find and hire skilled craft workers. It will continue to be hard to find and hire skilled craft workers. Unsure 0% 10% 20% 30% 40% 50% 60% 70% 80% 90% 100%

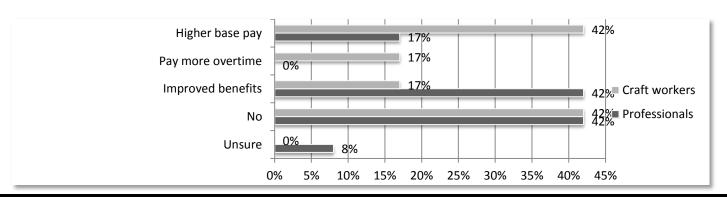
12. How would you rate the overall quality of the local pipeline for preparing new professionals and craft workers?



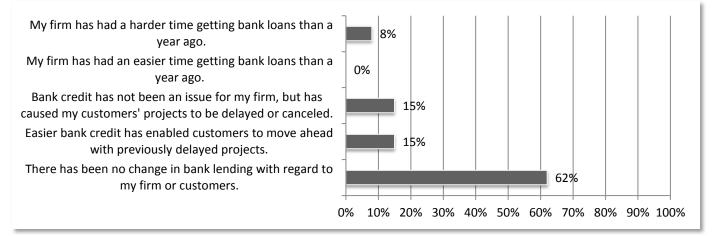
13. Is your firm losing workers to other, higher-paying jobs?



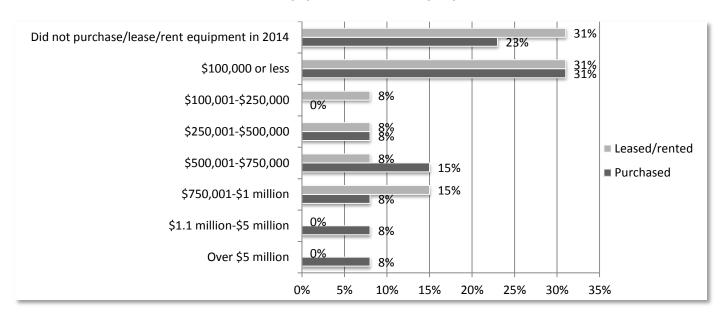
14. Is your firm having to increase pay and/or benefits to retain and/or recruit workers?



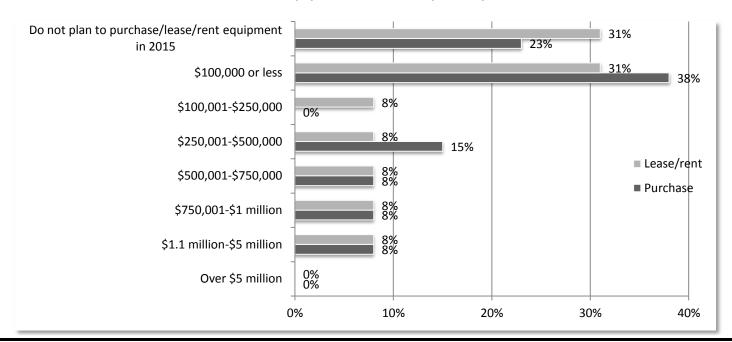
15. Have credit or tighter lending conditions been an issue for your company?



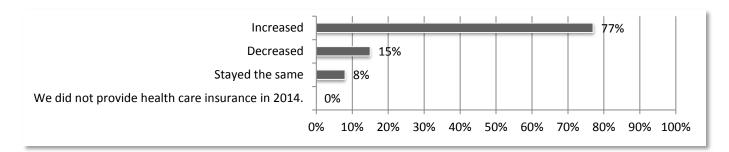
16. Estimate the dollar value of construction equipment in 2014 that you purchased or leased/rented.



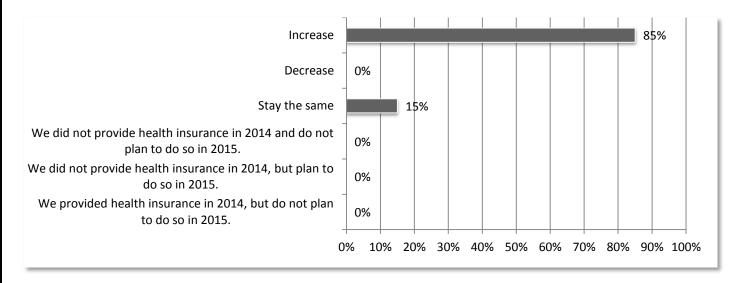
17. Estimate the dollar value of construction equipment in 2015 that you will purchase or lease/rent.



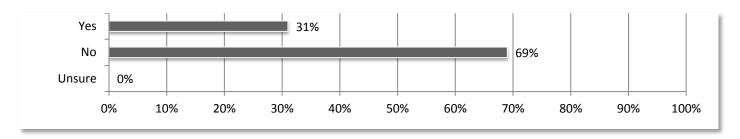
18. Did the cost of providing health care insurance for your employees increase or decrease in 2014?



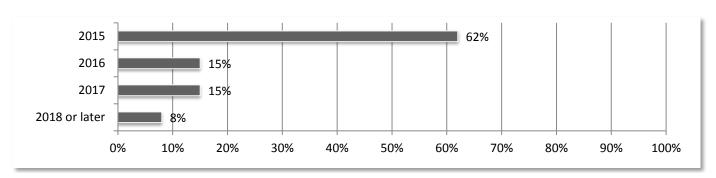
19. Do you expect the cost of providing health care insurance for your employees to increase or decrease in 2015?



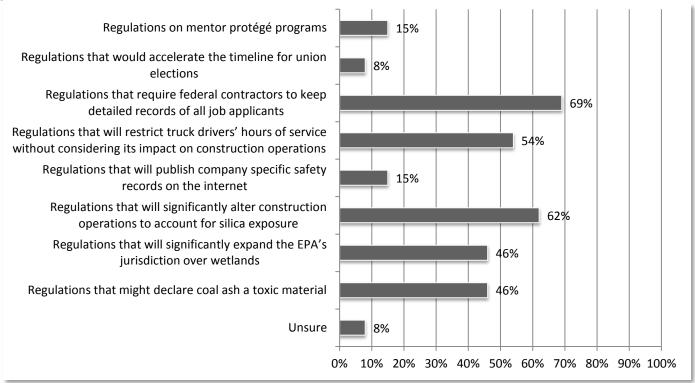
20. Do you expect your firm will pursue new projects that are outside your traditional geographic market area in 2015?



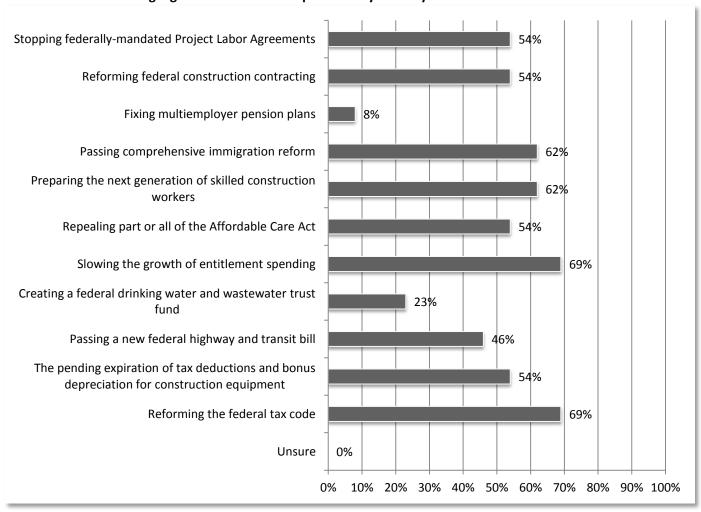
21. When do you expect the construction market to grow again?



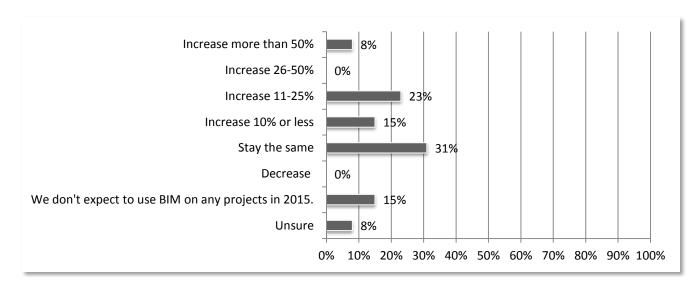
22. Which proposed or newly enacted federal regulations are you worried will negatively impact your business operations in 2015?



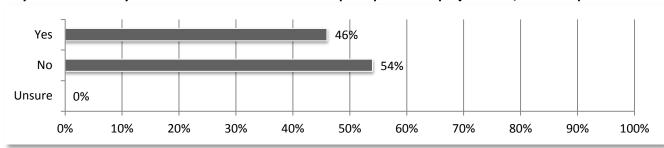
23. Which of the following legislative issues are important to you and your business?



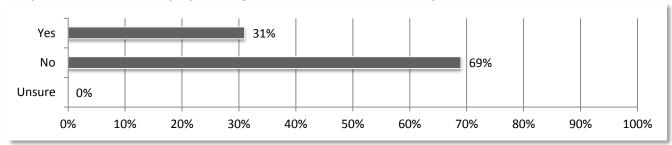
24. Do you expect the amount of projects involving BIM to increase, decrease or stay the same for you in 2015?



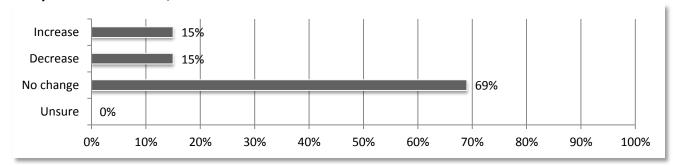
25. Do you believe that your firm utilizes lean construction principles on its projects and/or in its operations?



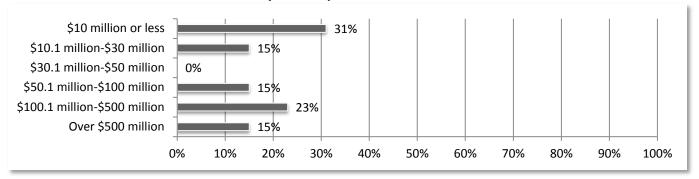
26. Has your firm worked on a project using modular construction and/or prefab in 2014?



27. Have you seen an increase, decrease or level amount of subcontractor defaults from 2013 to 2014?



28. Estimate the total dollar amount of work your firm performed in 2014.



29. How many total employees does your organization employ at all of its locations?

